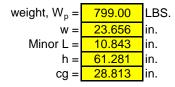
Project: LIVERMORE, CA 94550 page: 1 of 2

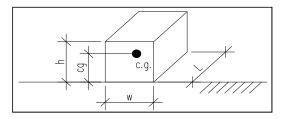
Date: 1/13/2015 Engineer: XXX

FUTERA II 1750 BOILER SEISMIC ANCHORAGE (ASCE 7-05)

Slab on Grade Applications Only

Equipment Parameters:





Seismic Parameters:



$R_p =$	2.500	(Default value for Anchorage per ASCE 7-05 Table 13.6-1)
$F_a =$	1.000	(ASCE 7-05 Table 11.4-1)
$S_{MS} = F_a * S_s =$	1.798	(ASCE 7-05 Eqn. 11.4-1)
$S_{DS} = 2/3*S_{MS} =$	1.199	(ASCE 7-05 Eqn. 11.4-3)

Seismic Design Category = **D**

Seismic Force:

Project: LIVERMORE, CA 94550

Date: <u>1/13/2015</u> Engineer: <u>XXX</u>

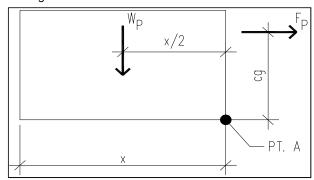
FUTERA II 1750 BOILER SEISMIC ANCHORAGE (ASCE 7-05)

Design Anchorage Force:

Horizontal Shear Force Per Anchor:

$$R_H = F_p/4 =$$
 T1.8 LBS.

Overturning Resistance About Point A:



$$x = 10.84$$
 in.
 $x = 10.84$ in.

2 of 2

page:

$$M_{OT} = F_p^* cg =$$
 689.9 LBS.-FT.

$$M_{RES} = W_p^* x =$$
 T22.0 LBS.-FT. OK, No Uplift

Vertical Acceleration: assume $\rho = 1.0$

Ev =
$$\rho^* Fp + 0.2^* S_{DS}^* W =$$
 263.4 LBS. (ASCE Section 13.3.1)

$$R_{VNETUP} = (M_{OT}/(2*x))-(W_p/4)+(Ev/4) =$$
 0.0 LBS. **No Uplfit**

Force Summary Per Corner:

Component Anchorage:

$$R_{HNET} =$$
 71.8 LBS. $R_{VNETUP} =$ **0.0** LBS.

Anchors Embedded in Concrete or CMU:

$$1.3*R_p*R_{HNET} =$$
 233.4 LBS.
 $1.3*R_p*R_{VNETUP} =$ **0.0** LBS.